# PHILADELPHIA, PA

±19,200 SF AVAILABLE FOR LEASE CENTER CITY PHILADELPHIA






### get in touch.

#### **SCOTT BENSON**

office 215.893.0300 direct 215.282.0158 sbenson@metrocommercial.com

#### **MICHAEL GORMAN**

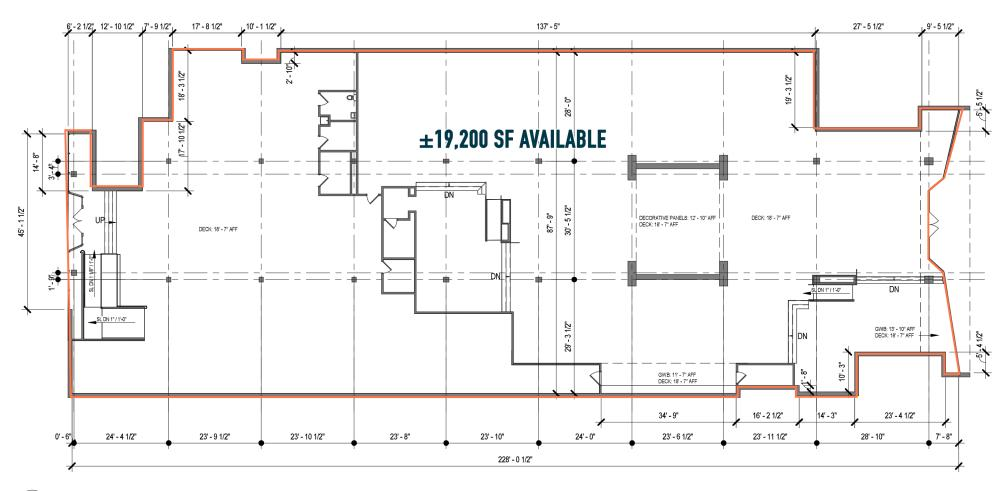
office 215.893.0300 direct 215.282.0152 mgorman@metrocommercial.com





## SURROUNDED BY HIGH VOLUME F&B, ENTERTAINMENT, AND CULTURAL ATTRACTIONS

CosciaWor



1 GROUND FLOOR PLAN

1/16" = 1'-0"

The information and images contained herein are from sources deemed reliable. However, Metro Commercial Real Estate, Inc. makes no representation whatsoever as to their accuracy or authenticity, images shown may be modified for illustrative purposes. Images may be out-of-date and not current, 01.22.2



# PROPERTY PHOTOS






The information and images contained herein are from sources deemed reliable. However, Metro Commercial Real Estate, Inc. makes no representation whatsoever as to their accuracy or authenticity. Images shown may be modified for illustrative purposes. Images may be out-of-date and not current. 01.22.2

# **INTERIOR PHOTOS**









The information and images contained herein are from sources deemed reliable. However, Metro Commercial Real Estate, Inc. makes no representation whatsoever as to their accuracy or authenticity. Images shown may be modified for illustrative purposes. Images may be out-of-date and not current. 01.22.24

