
PHILADELPHIA, PA

1102 GERMANTOWN AVE

±4,100 - 6,400 SF AVAILABLE FOR LEASE PHILADELPHIA MSA





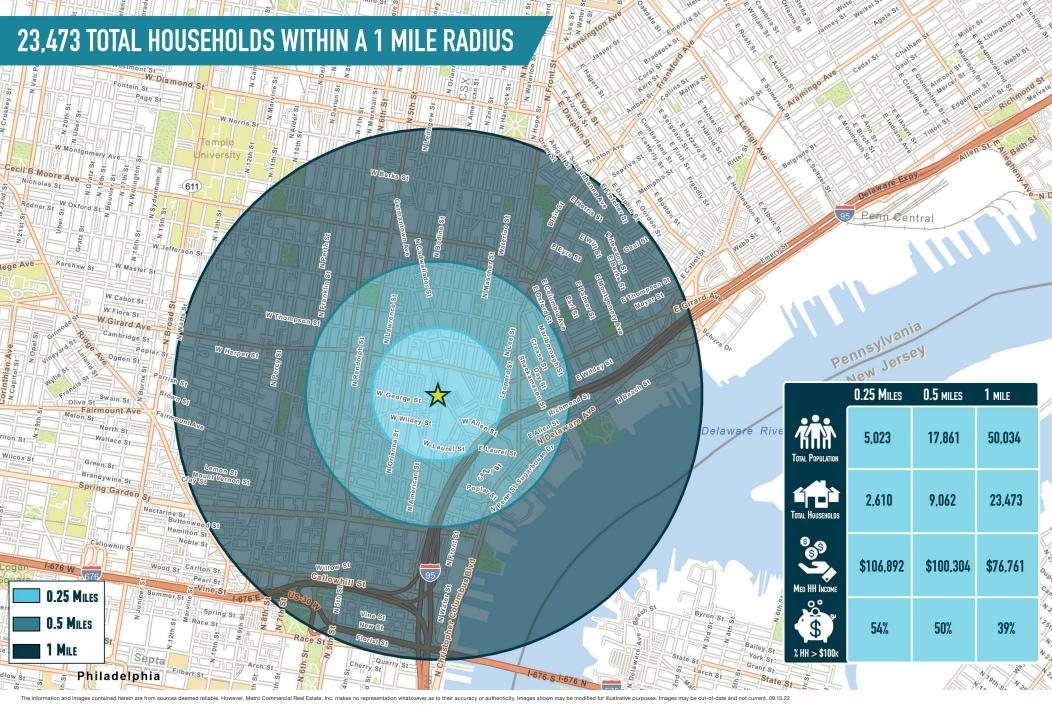
get in touch.

PHILLIP AZARIK

office 610.825.5222 direct 610.260.2678 pazarik@metrocommercial.com

JONATHAN SPOERL

office 856.866.1900 direct 856.222.0157 jspoerl@metrocommercial.com









The information and images contained herein are from sources deemed reliable. However, Metro Commercial Real Estate, Inc. makes no representation whatsoever as to their accuracy or authenticity. Images shown may be modified for illustrative purposes. Images may be out-of-date and not current. 09:











± 4,100 SQUARE FEET ON GROUND FLOOR



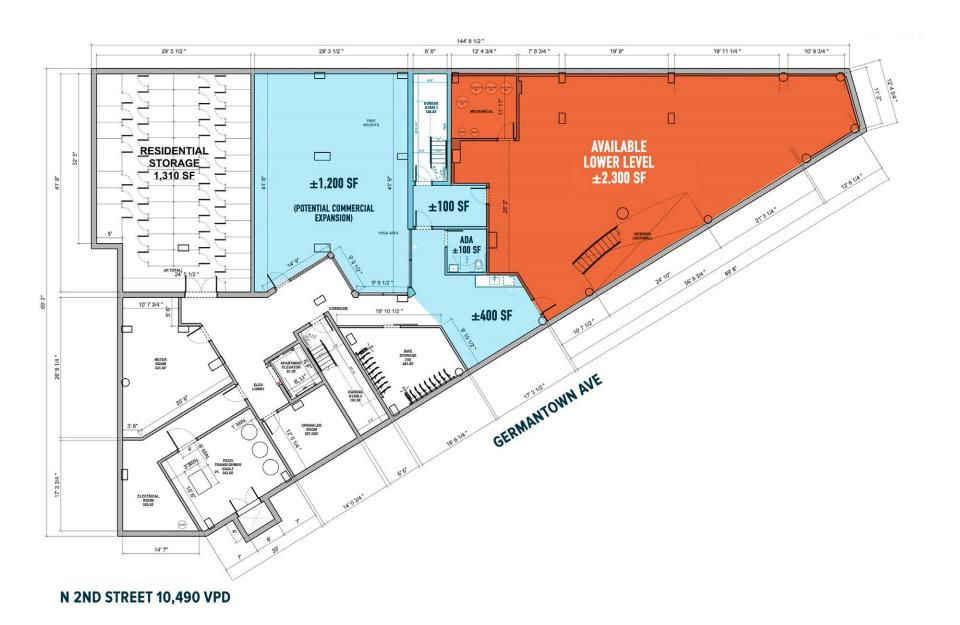
N 2ND STREET 10,490 VPD

The information and images contained herein are from sources deemed reliable. However, Metro Commercial Real Estate, inc. makes no representation whatsoever as to their accuracy or authenticity. Images shown may be modified for illustrative purposes. Images may be out-of-date and not current. 09.13.2





± 2,300 SQUARE FEET ON LOWER LEVEL



The information and images contained herein are from sources deemed reliable. However, Metro Commercial Real Estate, Inc. makes no representation whatsoever as to their accuracy or authenticity. Images shown may be modified for illustrative purposes. Images may be out-of-date and not current. 09.13.





PROPERTY RENDERINGS









The information and images contained herein are from sources deemed reliable. However, Metro Commercial Real Estate, Inc. makes no representation whatsoever as to their accuracy or authenticity. Images shown may be modified for illustrative purposes. Images may be out-of-date and not current. 09.13



