

WHY PHILADELPHIA?

"Philadelphia is number five on the top ten best cities in the world to travel to and number one in the U.S."

- Lonely Planet, November 2023

"Philadelphia is the top 10 Best Foodie Cities in the U.S" — US News & World Report, 2023

"No. 3 among "Best Historical Cities to Visit in the USA" — U.S. News & World Report

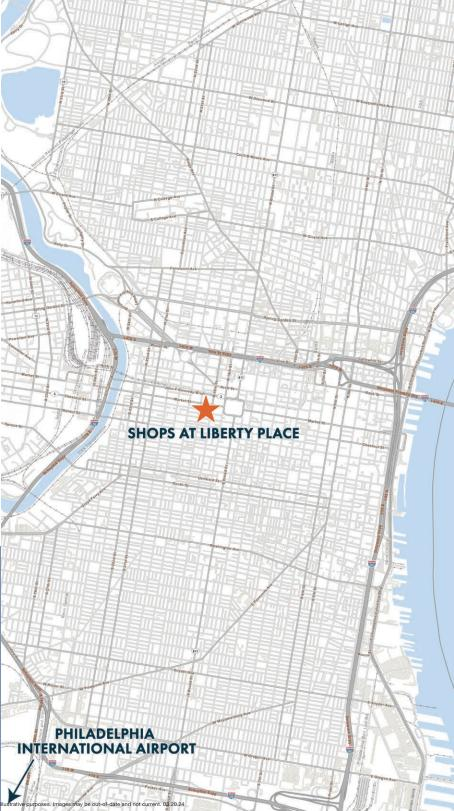
"No. 2 among 'Best Places to Visit in the United States" — U.S. News & World Report

"No. 4 Most Walkable City in America"

- Redfin's Walk Score

"One of the world's 25 Most Exciting Places to Visit in 2024" — Afar Magazine







CENTER CITY 189,000 Residents 110,000 Students, Shoppers, Tourists 281,000 Workers 309,000 Average Daily Pedestrians **TOP CENTER CITY PHILADELPHIA EMPLOYERS** COMCAST KPMG aramark accenture UNIVERSITY Arts

Janney

Deloitte.

Keystone Health





PROPERTY HIGHLIGHTS

Landmark mixed-use property:

- **150K SF** of retail space
- 1.2M SF of office space in One Liberty Place
- 249-room Westin Hotel
- 111 condos in The Residences at 2 Liberty Place
- 965K SF of office & residential space in 2 Liberty Place
- **759-space** parking garage

Unique retail mix features 1st Bloomingdale's Outlet and Puttshack in the region

Light-filled Rotunda featuring high-profile event space

Renowned Food Court attracting thousands in Center City

3M visitors annually

Located on the **two busiest corners** in Center City: 16th & Chestnut and 17th & Chestnut.





Puttshack Bath&BodyWorks[®] VICTORIA'S SECRET ideal image[®] The Advanced MedSpa <u>bloomingdales</u> ALC *charles* SCHWAB OUTI FT SAXBYS Grangetheory Kiehl's SALAD WORKS **SINCE 1851**



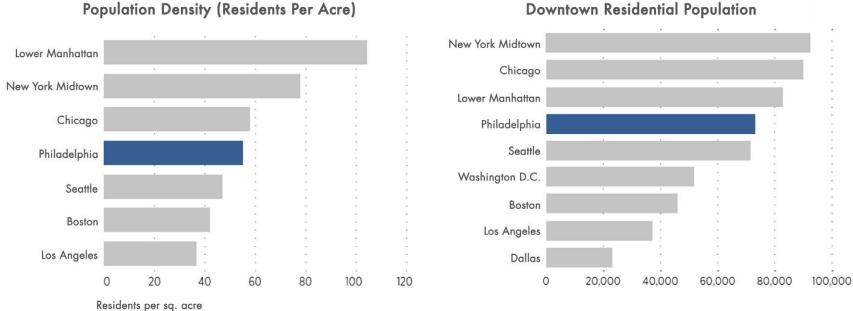
DEMOGRAPHICS

POPULATION	0.5 MILES	20 MILES
2023 Total Population 2028 Total Population 2023-2028 Population Growth	34,465 36,453 1.13%	4,102,481 4,118,497 0.08%
HOUSEHOLDS		
2023 Total Households 2028 Total Households 2023-2028 Households Growth	23,007 24,657 1.39%	1,627,211 1,657,340 0.37%
INCOME		
Average Household Income Median Household Income Per Capita Income	\$148,932 \$95,504 \$99,946	\$115,161 \$77,464 \$45,858
HOUSEHOLD INCOME RANGES		
\$50,000 to \$74,999 \$75,000 to \$99,999 \$100,000 to \$149,999 \$150,000 to \$199,999	3,285 (12%) 2,742 (12%) 3,269 (14%) 3,085 (13%)	235,698 (12%) 192,462 (12%) 278,772 (17%) 160,727 (10%)
AGE		
Median Age	35.6	39.3
EDUCATION / OCCUPATION		
Bachelor's Degree Plus White Collar	25,969 (88%) 9,556 (41%)	1,422,451 (50%) 778,839 (38%)
RACE / ETHNICITY		
White Black Native American Asian or Pacific Islander Other Race Hispanic	24,247 (70%) 2,340 (7%) 42 (0%) 4,805 (14%) 704 (2%) 2,367 (7%)	2,191,144 (53%) 1,026,161 (25%) 13,710 (0%) 319,516 (8%) 263,216 (6%) 494,661 (12%)
EMPLOYMENT / DAYTIME POPULATION		
Total Businesses Total Employees Daytime Population	7,033 145,376 175,529	139,913 2,021,245 4,201,203

The information and images contained herein are from sources deemed reliable. However, Metro Commercial Real Estate, Inc. makes no representation whatsoever as to their accuracy or authenticity. Images shown may be modified for I



RESIDENTIAL DEMOGRAPHICS



Population Density (Residents Per Acre)

PHILADELPHIA HOUSING UNITS PROJECTED AS OF 02.22.24

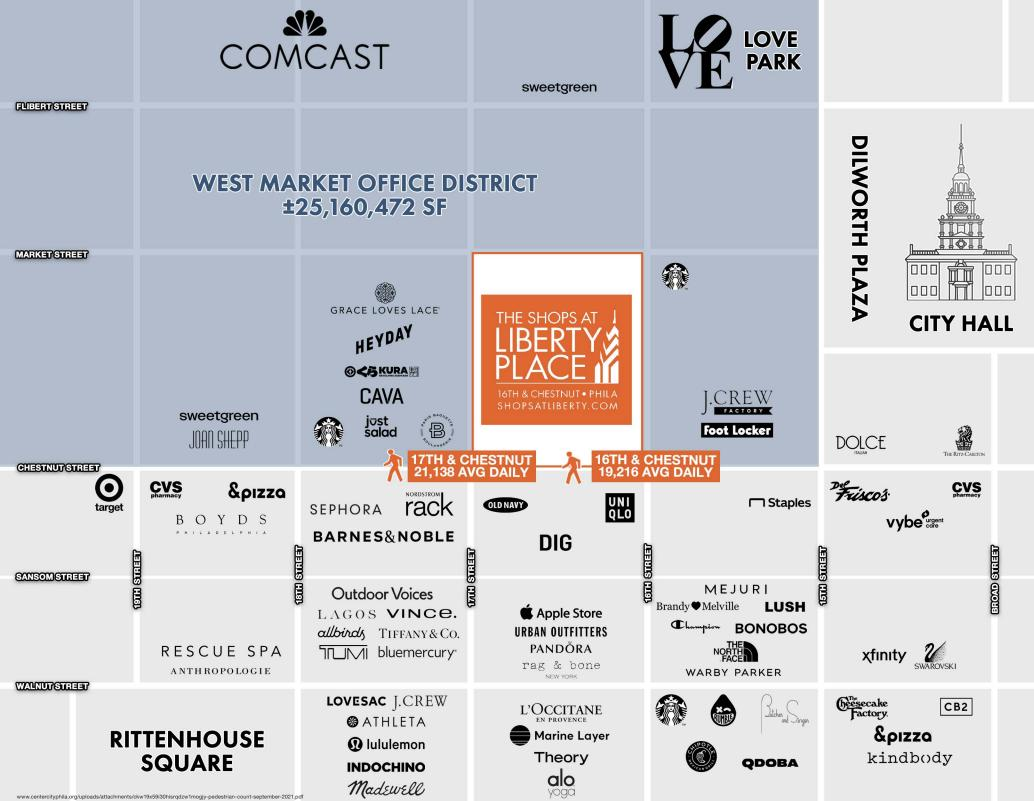
15,458 Greater Center City units

18,867 Greater Center City and Adjacent ZIP Codes units

3,409 Adjacent ZIP Codes Total units

34,612 71% of Citywide Total units

The information and images contained herein are from sources deemed reliable. However, Metro Commercial Real Estate, Inc. makes no representation whatsoever as to their accuracy or authenticity. Images shown may be modified for illustrative purposes, Images may be out-of-date and not current, 03.20.24



The information and images contained herein are from sources deemed reliable. However, Metro Commercial Real Estate, Inc. makes no representation whatsoever as to their accuracy or authenticity. Images shown may be modified for illustrative purposes. Images may be out-of-date and not current. 03:20:24

THE SHOPS AT I LIBERTY PLACE

16TH & CHESTNUT • PHILA SHOPSATLIBERTY.COM

CONTACTS

IRYNA IRYK

office 215.893.0300
direct 215.282.0156
iiryk@metrocommercial.com

MICHAEL GORMAN

office 215.893.0300 direct 215.282.0152 mgorman@metrocommercial.com



MetroCommercial.com

PHILADELPHIA OFFICE 50 South 16th Street 17th Floor Suite 58 Philadelphia, PA 19102 PHONE 215.893.0300 PENNSYLVANIA OFFICE 660 West Germantown Pike Suite LL 200 Plymouth Meeting, PA 19462 PHONE 610.825.5222 NEW JERSEY OFFICE 307 Fellowship Road Suite 300 Mount Laurel, NJ 08054 PHONE 856.866.1900 FLORIDA OFFICE 703 Waterford Way Suite 800 Miami, FL 33126 PHONE 786.388.6470